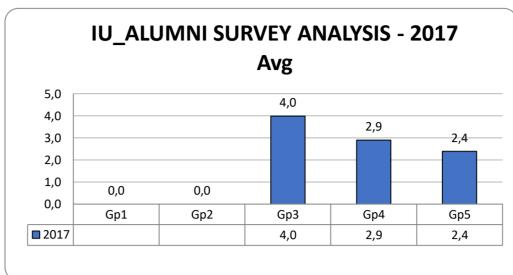
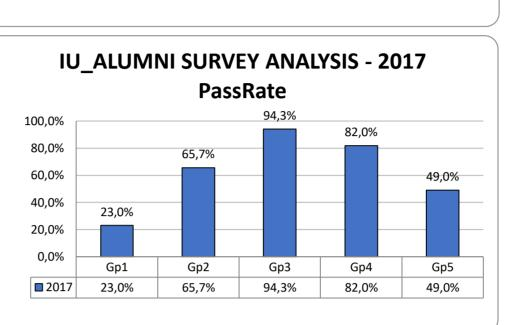
Ho Chi Minh City, 30th December 2023

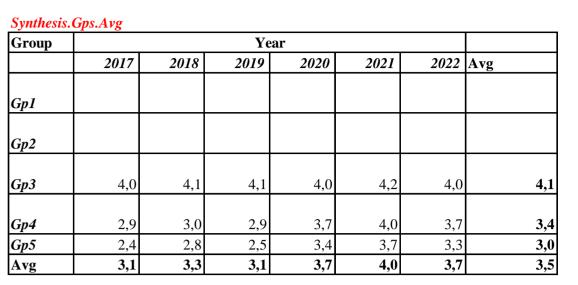
ANALYSIS RESULT OF ALUMNI SURVEY AT INTERNATIONAL UNIVERSITY

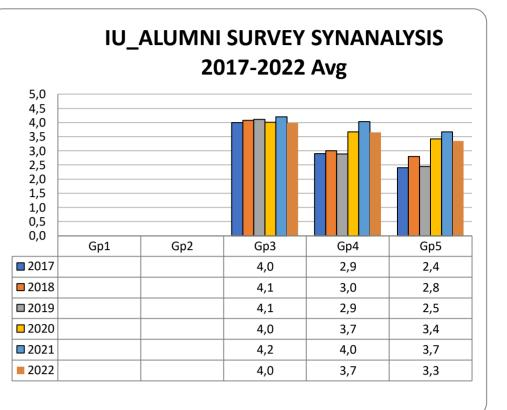
Synthesis analysis (for rating questions)

| Questions | Q.AverageRate | Q.PassRate | Group | G.AvgRate | G.PassRate |
|---|---------------|------------|-----------------|-----------|---------------------|
| Group 1. Group questions related to Continuing studying after | | | | | |
| graduation | | | | | |
| Q1. Have you currently enrolled in any training course/program? | | 23,0% | Gp1 | | 23,0% |
| Group 2.Group questions related to Employment Situation | | | | | |
| Q2. Your current employment situation | | | | | |
| (Working as an employer/employee) | | 80,0% | | | |
| Q3. Do you agree that your major fully meets the requirements of your | | | Cn2 | | 660/ |
| current job? | | 58,0% | Gp2 | | 66% |
| Q4. How much is your average monthly income? | | | | | |
| (more than 8 million VND) | | 59% | | | |
| Group 3. Group questions related to Assessing your | | | | | |
| ability/competency acquired after graduation | | | | | |
| Q6. Able to apply academic knowledge in reality/practice | 3,8 | 92,0% | | 4,0 | |
| Q7. Able to self-plan, administrate and manage a project | 3,5 | 94,0% | Cn2 | | |
| Q8. Able to solve problems | 4,0 | 93,0% | | | |
| Q9. Able to be creative | 3,9 | 94,0% | | | |
| Q10. Able to work in team effectively | 4,1 | 94,0% | | | 94,3% |
| Q11. Have ethical and professional responsibility | 4,3 | 95,0% | Gp3 | | 7 4 ,370 |
| Q12. Able to communicate effectively in both Vietnamese and English | 4,2 | 96,0% | | | |
| Q13. Able to develop career | 4,0 | 96,0% | | | |
| Q14. Able to work independently | 4,1 | 95,0% | | | |
| Q15. Good relationship with colleagues | 4,2 | 94,0% | | | |
| Group 4. Group questions related to Assessing IU's Training | | | | | |
| Program | | | | | |
| Q16. Is the knowledge and skills you have learned at university necessary | | | | | |
| foryour job after graduation? | 2,9 | 80,0% | | | |
| Q17. IU's training program has clear, concrete goal, the structure is | | | Gp4 | 2,9 | 82% |
| designed properly, and systematically | 2,9 | 86,0% | Op 4 | 2,9 | 02/0 |
| Q18. Do the university's curriculum and training program meet the needs | | | | | |
| of current labor market? | 2,9 | 80,0% | | | |
| Group 5. Group questions related to the Career Orientation | | | | | |
| Q19. About the professional career orientation activities from the | | | | | |
| School/Department | 2,4 | 50,0% | Gp5 | 2,4 | 49% |
| Q20. About the counseling and employment support activities of the | | | Орэ | 2,4 | → 2 /0 |
| university to facilitate students during seeking job | 2,4 | 48,0% | | | |







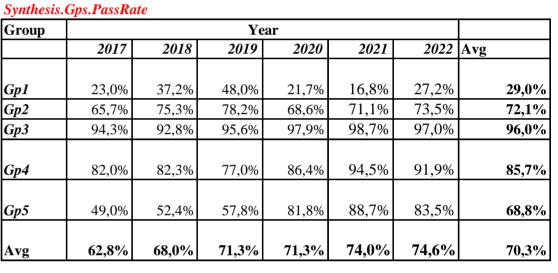


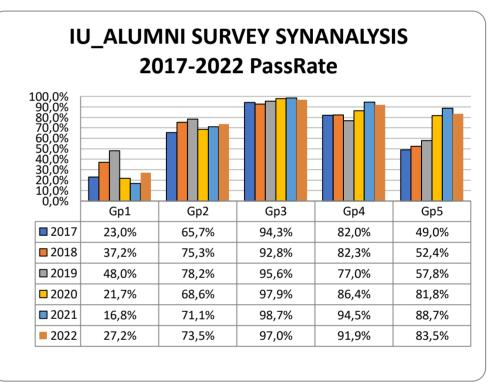
| | | | | | Group | | 1 | |
|--------|------------|--------------------------------|-----------------------------------|--|--|--|--|---|
| | | | | | | 2017 | 2018 | 2019 |
| | | | | | | | | |
| | | | | | Gp1 | 23,0% | 37,2% | 48,0% |
| | | | | | | 65,7% | 75,3% | 78,2% |
| U_ALUI | MNI SURV | VEY ANA | LYSIS - 20 |)18 | Gp3 | 94,3% | 92,8% | 95,6% |
| | | Avg | | | Gp4 | 82,0% | 82,3% | 77,0% |
| | | 4.1 | | | | | | |
| | | -,,2 | 2.0 | | Gp5 | 49,0% | 52,4% | 57,8% |
| | | | 3,0 | 2,8 | | | | |
| | | | | | Avg | 62,8% | 68,0% | 71,3% |
| | | | | | | | | |
| 0,0 | 0,0 | | | | | | | |
| Gp1 | Gp2 | Gp3 | Gp4 | Gp5 | | | | |
| | | 4,1 | 3,0 | 2,8 | | | | |
| | | | | | | IU_AL | UMNI: | SURVI |
| | | | | | | | 2017- | 2022 |
| U ALUI | MNI SUR | VEY ANA | LYSIS - 20 | 018 | 100 | 00/ | | |
| | | | | | 90, | 0% | | |
| | Pas | ssrate | | | 80, 70, | ,0% ,0% | | |
| | | 92,8% | | | 1 00. | .070 | | |
| | 0,0 Gp1 | 0,0 0,0 Gp1 Gp2 U_ALUMNI SURY | Avg 4,1 0,0 0,0 Gp1 Gp2 Gp3 4,1 | Avg 4,1 3,0 0,0 0,0 Gp1 Gp2 Gp3 Gp4 4,1 3,0 U_ALUMNI SURVEY ANALYSIS - 20 | 4,1 0,0 0,0 Gp1 Gp2 Gp3 Gp4 Gp5 4,1 3,0 2,8 U_ALUMNI SURVEY ANALYSIS - 2018 | U_ALUMNI SURVEY ANALYSIS - 2018 Avg 4,1 Gp1 Gp2 Gp3 Gp4 Gp5 Avg 0,0 0,0 Gp1 Gp2 Gp3 Gp4 Gp5 Avg | U_ALUMNI SURVEY ANALYSIS - 2018 Avg 4,1 Gp1 Gp2 65,7% Gp3 94,3% Gp4 82,0% Gp5 49,0% Avg 62,8% IU_AL U_ALUMNI SURVEY ANALYSIS - 2018 | U_ALUMNI SURVEY ANALYSIS - 2018 Avg 4,1 3,0 2,8 Avg 6p1 23,0% 37,2% Gp2 65,7% 75,3% Gp3 94,3% 92,8% Gp4 82,0% 82,3% Avg 62,8% 68,0% IU_ALUMNI 2017- |

52,4%

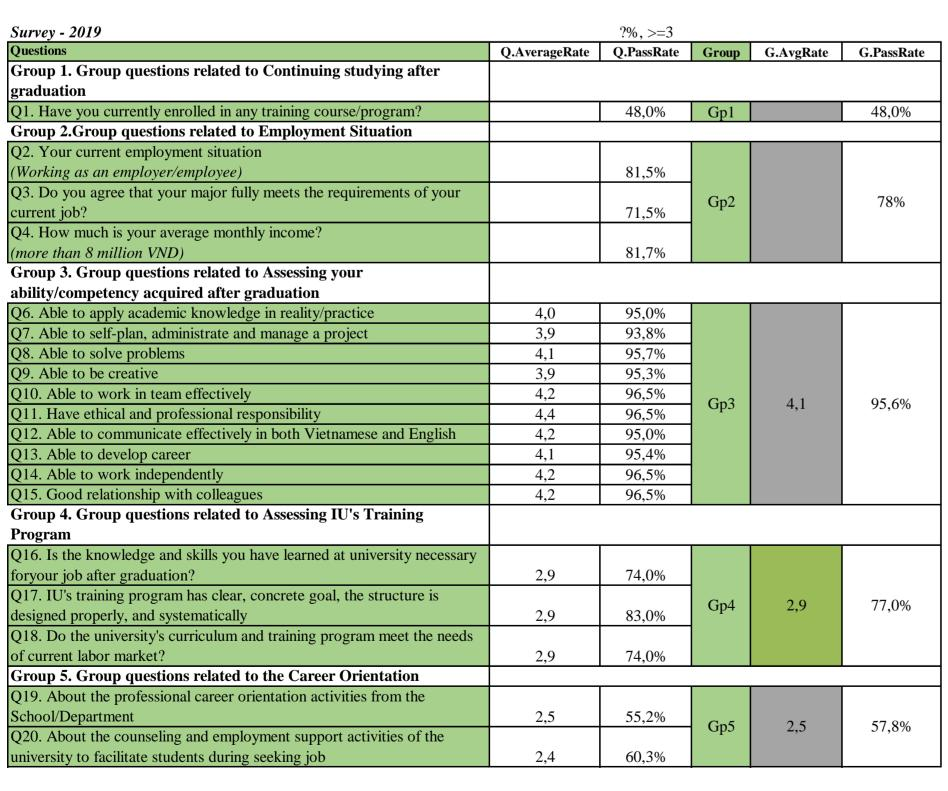
Gp5

52,4%

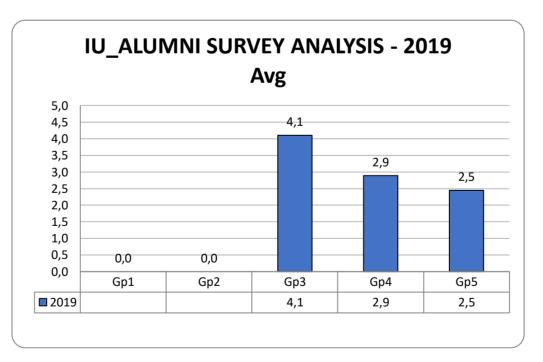




| Survey - 2018 | | ?%, >=3 | ~ | I | |
|---|---------------|------------|-------|-----------|-------------|
| Questions | Q.AverageRate | Q.PassRate | Group | G.AvgRate | G.PassRate |
| Group 1. Group questions related to Continuing studying after | | | | | |
| graduation | | | ~ . | | 2= 2 |
| Q1. Have you currently enrolled in any training course/program? | | 37,2% | Gp1 | | 37,2% |
| Group 2.Group questions related to Employment Situation | | | | | |
| Q2. Your current employment situation | | | | | |
| (Working as an employer/employee) | | 73,3% | | | |
| Q3. Do you agree that your major fully meets the requirements of your | | | Gp2 | | 75% |
| current job? | | 77,1% | - Op2 | | 7070 |
| Q4. How much is your average monthly income? | | | | | |
| (more than 8 million VND) | | 75,6% | | | |
| Group 3. Group questions related to Assessing your | | | | | |
| ability/competency acquired after graduation | | | | | |
| Q6. Able to apply academic knowledge in reality/practice | 3,7 | 92,7% | | 4,1 | |
| Q7. Able to self-plan, administrate and manage a project | 3,8 | 95,3% | | | |
| Q8. Able to solve problems | 4,0 | 96,9% | | | |
| Q9. Able to be creative | 3,9 | 95,3% | | | |
| Q10. Able to work in team effectively | 4,1 | 95,8% | Gp3 | | 92,8% |
| Q11. Have ethical and professional responsibility | 4,4 | 97,4% | Gp3 | | |
| Q12. Able to communicate effectively in both Vietnamese and English | 4,3 | 97,9% | | | |
| Q13. Able to develop career | 4,1 | 97,4% | | | |
| Q14. Able to work independently | 4,2 | 97,4% | | | |
| Q15. Good relationship with colleagues | 4,3 | 61,8% | | | |
| Group 4. Group questions related to Assessing IU's Training | | • | • | | |
| Program | | | | | |
| Q16. Is the knowledge and skills you have learned at university necessary | | | | | |
| foryour job after graduation? | 3,0 | 81,0% | | | |
| Q17. IU's training program has clear, concrete goal, the structure is | | | Gn4 | 2.0 | 92 20/ |
| designed properly, and systematically | 3,0 | 83,0% | Gp4 | 3,0 | 82,3% |
| Q18. Do the university's curriculum and training program meet the needs | | | | | |
| of current labor market? | 3,0 | 83,0% | | | |
| Group 5. Group questions related to the Career Orientation | | | | | |
| Q19. About the professional career orientation activities from the | | | | | |
| School/Department | 2,8 | 53,4% | 0.5 | 2.0 | 50 404 |
| Q20. About the counseling and employment support activities of the | ĺ | | Gp5 | 2,8 | 52,4% |
| university to facilitate students during seeking job | 2,8 | 51,3% | | | |



| Survey - 2020 | | ?%,>=3 | ~ | ~ · - | ~ |
|---|---------------|------------|-------|-----------|------------|
| Questions | Q.AverageRate | Q.PassRate | Group | G.AvgRate | G.PassRate |
| Group 1. Group questions related to Continuing studying after | | | | | |
| graduation | | | | | |
| Q1. Have you currently enrolled in any training course/program? | | 21,7% | Gp1 | | 21,7% |
| Group 2.Group questions related to Employment Situation | | | | | |
| Q2. Your current employment situation | | 02.00/ | | | |
| (Working as an employer/employee) | | 93,9% | | | |
| Q3. Does your current job fit your major? | | 45,2% | Gp2 | | 69% |
| Q4. How much is your average monthly income? | | 66.70/ | | | } |
| (more than 8 million VND) | | 66,7% | | | |



75,3%

Gp2

75,3%

Gp3

92,8%

82,3%

80,0%

60,0%

40,0%

20,0%

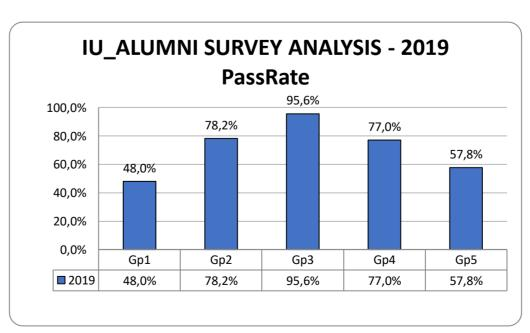
0,0%

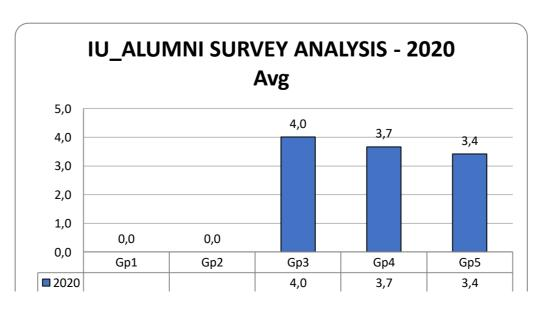
■ 2018

37,2%

Gp1

37,2%





| Group 3. Group questions related to Assessing your | | | | | |
|---|-----|---------|------------------|-----|--------|
| ability/competency acquired after graduation | | | | | |
| Q9. Self-assessment about your ability/competency | 3,9 | 97,0% | | | |
| Q10. Able to apply academic knowledge in reality/practice | 3,6 | 90,9% | | | |
| Q11. Able to self-plan, administrate and manage | 3,9 | 97,0% | | | |
| Q12. Able to solve problems | 4,0 | 100,0% | | | |
| Q13. Able to be creative | 3,9 | 100,0% | Gn2 | 4.0 | 97,9% |
| Q14. Able to work in team effectively | 4,0 | 100,0% | Gp3 | 4,0 | 97,9% |
| Q15. Have ethical and professional responsibility | 4,4 | 100,0% | | | |
| Q16. Able to communicate effectively in both Vietnamese and English | 4,2 | 97,0% | | 3,7 | |
| Q17. Able to develop career | 4,1 | 97,0% | | | |
| Q18. Able to work independently | 4,2 | 100,0% | | | |
| Group 4. Group questions related to Assessing IU's Training | | | | _ | |
| Program | | | | | |
| Q19. Is the knowledge and skills you have learned at university necessary | 2.7 | 97.00/ | | | |
| foryour job after graduation? | 3,7 | 87,9% | Gn4 | 2.7 | 96 40/ |
| Q20. Do the university's curriculum and training program meet the needs | 2.6 | 0.4.00/ | Gp4 | 3,7 | 86,4% |
| of current labor market? | 3,6 | 84,8% | | | |
| Group 5. Group questions related to the Career Orientation | | | | _ | |
| Q23. About the professional career orientation activities from the | 2.5 | 0.4.00/ | | | |
| School/Department | 3,5 | 84,8% | C _m 5 | 2.4 | 01 00/ |
| Q24. About the counseling and employment support activities of the | 2.2 | 79.90/ | Gp5 | 3,4 | 81,8% |
| university to facilitate students during seeking job | 3,3 | 78,8% | | | |

| Survey - 2021 | | ?%,>=3 | | | |
|--|---------------|------------|-------|-----------|------------|
| Question | Q.AverageRate | Q.PassRate | Group | G.AvgRate | G.PassRate |
| Group 1. CONTINUE STUDYING AFTER GRADUATION | | | | | |
| Q1. Have you currently enrolled in any training course/program? | | 16,8% | Gp1 | | 16,8% |
| Group 2. EMPLOYMENT SITUATION | | | | | |
| Q2. Your current employment situation (Working as an | | | | | |
| employer/employee) | | 79,3% | | | |
| Q3. Does your current job fit your major? | | 56,9% | Gp2 | | 71,1% |
| Q4. How much is your average monthly income? | | | | | |
| (more than 8 million VND) | | 77,0% | | | |
| Group 3. ASSESSING YOUR ABILITY/COMPETENCY | | | | | |
| ACQUIRED AFTER GRADUATION | | | | | |
| Q9. Have the ability/ competency to work well | 4,04 | 99,0% | | 4,20 | |
| Q10. Able to apply academic knowledge in reality/practice | 3,87 | 96,2% | | | |
| Q11. Able to self-plan, administrate and manage | 4,03 | 98,1% | C 2 | | |
| Q12. Able to solve problems | 4,07 | 99,0% | | | |
| Q13. Able to be creative | 4,00 | 98,1% | | | 98,7% |
| Q14. Able to work in team effectively | 4,30 | 99,0% | Gp3 | | 90,770 |
| Q15. Have ethical and professional responsibility | 4,60 | 99,5% | | | |
| Q16. Able to communicate effectively in both Vietnamese and English | 4,41 | 99,5% | | | |
| Q17. Able to develop career | 4,31 | 99,0% | | | |
| Q18. Able to work independently | 4,39 | 99,5% | | | |
| Group 4. ASSESSING IU'S TRAINING PROGRAM | | | | | |
| Q19. Is the knowledge and skills you have learned at university necessary for | | | | | |
| your job after graduation? | 4,06 | 94,2% | Gp4 | 4,04 | 94,5% |
| Q20. Do the university's curriculum and training program meet the needs of | | | Орч | 4,04 | 94,570 |
| current labor market? | 4,01 | 94,7% | | | |
| Group 5. CAREER ORIENTATION | | | | | |
| Q23. About the professional career orientation activities from the | | | | | |
| School/Department | 3,71 | 91,3% | Gp5 | 3,67 | 88,7% |
| Q24. About the counseling and employment support activities of the university to | | 0.4.4.4 | - Pr | - 2,0. | 22, |
| facilitate students during seeking job | 3,64 | 86,1% | | | |

| Survey - 2022 | | ?%,>=3 | | | |
|---|---------------|------------|-------|-----------|------------|
| Question | Q.AverageRate | Q.PassRate | Group | G.AvgRate | G.PassRate |
| Group 1. CONTINUE STUDYING AFTER GRADUATION | | | | | |
| Q1. Have you currently enrolled in any training course/program? | | 27,2% | Gp1 | | 27,2% |
| Group 2. EMPLOYMENT SITUATION | | | | | |
| Q2. Your current employment situation (Working as an employer/employee) | | 84,9% | | | |
| Q3. Does your current job fit your major? | | 41,1% | Gp2 | | 73,5% |
| Q4. How much is your average monthly income? (more than 8 million VND) | | 94,5% | | | |
| Group 3. ASSESSING YOUR ABILITY/COMPETENCY | | | | | |
| ACQUIRED AFTER GRADUATION | | | | | |
| Q9. Have the ability/ competency to work well | 3,82 | 98,5% | | 3,98 | |
| Q10. Able to apply academic knowledge in reality/practice | 3,58 | 91,5% | - Cm2 | | |
| Q11. Able to self-plan, administrate and manage | 3,74 | 93,2% | | | |
| Q12. Able to solve problems | 3,91 | 97,6% | | | |
| Q13. Able to be creative | 3,72 | 95,4% | | | 97,0% |
| Q14. Able to work in team effectively | 4,07 | 97,9% | Gp3 | | 97,0% |
| Q15. Have ethical and professional responsibility | 4,47 | 99,7% | | | |
| Q16. Able to communicate effectively in both Vietnamese and English | 4,26 | 99,2% | | | |
| Q17. Able to develop career | 4,04 | 97,6% | | | |
| Q18. Able to work independently | 4,22 | 99,0% | | | |
| Group 4. ASSESSING IU'S TRAINING PROGRAM | | | | | |
| Q19. Is the knowledge and skills you have learned at university necessary for your job after graduation? | 3,73 | 94,3% | Cm4 | 2.66 | 01.00/ |
| Q20. Do the university's curriculum and training program meet the needs of | 2.50 | 00.50 | Gp4 | 3,66 | 91,9% |
| current labor market? | 3,58 | 89,6% | | | |
| Group 5. CAREER ORIENTATION | | T | | | |
| Q23. About the professional career orientation activities from the | | | | | |
| School/Department | 3,37 | 84,9% | Gp5 | 3,35 | 83,5% |
| Q24. About the counseling and employment support activities of the university to facilitate students during seeking job | 3,33 | 82,1% | Орз | | |

